

Document Number: 5090/9/5.2.2.3 Revision 1

Marine Corps Base Camp Lejeune

Hazardous Consolidation Program

Hazardous Material Management System

MSDS Search and Print Manual

	MARINE CORPS BASE CAMP LEJEUNE	
MSDS SEARCH AND PRINT MANUAL	5090/9/5.2.2.3	REVISION: 1
MSDS SEARCH AND PRINT MANUAL	DATE: 01/01/2007	Page 2 of 9

Table of Contents

Sec	tion		Page
Cont			
1.	Intr	oduction	3
2.	Proc	edure	
	2.1	HMMS Entrance and Navigation	
	2.2	Using Wildcards to Search	4
	2.3	Searching by MSDS Number	5
	2.4	Searching by National Stock Number (NSN)	5
	2.5	Searching by Manufacturer	6
	2.6	Open and Print a MSDS	7
3.		its of Contact	
4.	Reco	ord of Revision	10

MARINE CORPS BASE CAMP LEJEUNE			
MSDS SEARCH AND PRINT MANUAL	5090/9/5.2.2.3	REVISION: 1	
MSDS SEARCH AND PRINT MANUAL	DATE: 01/01/2007	Page 3 of 9	

1. Introduction

The following manual provides guidance for finding, viewing and printing manufacturer Material Safety Data Sheets (MSDS) in the Hazardous Material Management System (HMMS).

All hazardous materials tracked by HMMS must have a MSDS in the system before tracking labels can be printed. Each MSDS entered into HMMS is assigned a unique, HMMS generated, MSDS number. This MSDS number is not the manufacturer's MSDS number and cannot be used by the manufacturer.

There are two types of MSDS for every MSDS number in HMMS;

- 1. The HMMS MSDS template. The template contains <u>only</u> data necessary for environmental reporting. This does not include health and safety data and should never be used as a hardcopy version of the MSDS.
- 2. The original manufacturer MSDS. This will be attached as a PDF within each MSDS record.

2. Procedure

2.1 HMMS Entrance and Navigation

- 1. Open Internet Explorer.
- 2. Enter the HMMS web address:

https://hmms.mcieast.usmc.mil/pls/msds

2.2 Using Wildcards to Search

The HMMS search function looks for an $\underline{\text{exact match}}$ to what is typed in the **Search Criteria** field. Wildcards are used when exact information is not present. An example is WD-40. If you type "WD 40" (omitting the dash) in the **Search Criteria** field, HMMS will return "No Data Found" as it is stored in HMMS as "WD-40".

HMMS uses the percent sign (%) as a wildcard. There are four ways to use wildcards to find WD-40.

1. If only the beginning part of a name is known, enter a % at the end.

Search Criteria: WD%

2. If only the end part of a name is known, enter a % at the front.

Search Criteria: %40

3. If the middle is unknown, enter a % in the middle.

Search Criteria: WD%40

MARINE CORPS BASE CAMP LEJEUNE			
MSDS SEARCH AND PRINT MANUAL	5090/9/5.2.2.3	REVISION: 1	
	DATE: 01/01/2007	Page 4 of 9	

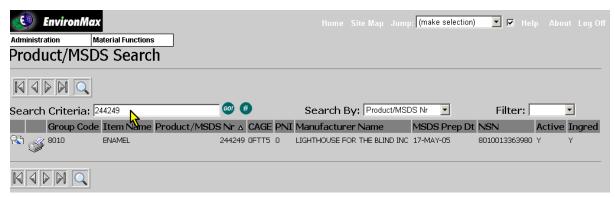
4. If what is known is in the middle or you are unsure if there is more information to the name, enter a % at the beginning and the end

Search Criteria: |%WD-40%

Wild cards are not necessary for MSDS Numbers or National Stock Numbers, as these are exact. The wildcards will be used when searching by manufacturer's name, item name, trade name or part number.

2.3 Searching by MSDS Number





To find a MSDS by the MSDS number;

- 1. Enter the MSDS Number in the Search Criteria field.
- 2. Press the GO button to run the search.

2.4 Searching by National Stock Number (NSN)



	MARINE CORPS BASE CAMP LEJEUNE	
MSDS SEARCH AND PRINT MANUAL	5090/9/5.2.2.3	REVISION: 1
MSDS SEARCH AND PRINT MANUAL	DATE: 01/01/2007	Page 5 of 9

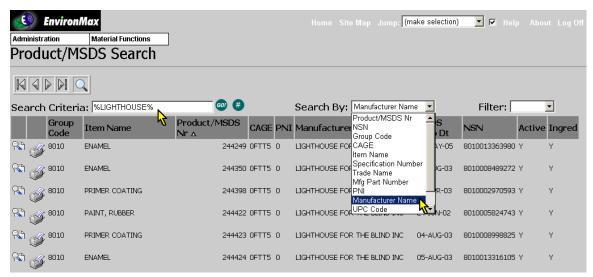


To find a MSDS by the National Stock Number;

- 1. Enter the NSN in the Search Criteria field. (Do not use dashes)
- 2. Select NSN in the Search By field.
- 3. Press the **GO** button to run the search.

2.5 Searching by Manufacturer





To find a MSDS by the manufacturer;

- 1. Enter the manufacturer's name in the **Search Criteria** field. (use wildcards before and after the name)
- 2. Select Manufacturer Name in the Search By field.
- 3. Press the **GO** button to run the search.

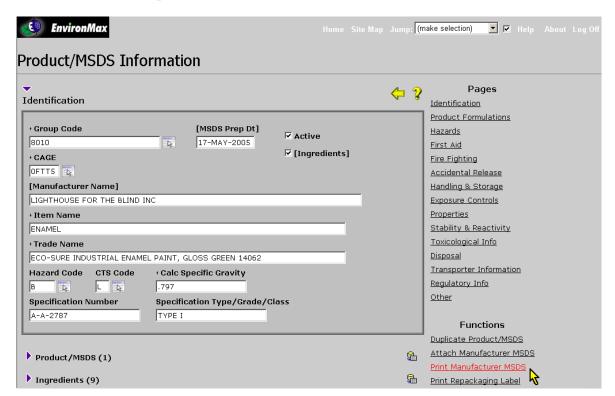
	MARINE CORPS BASE CAMP LEJEUNE	
MSDS SEARCH AND PRINT MANUAL	5090/9/5.2.2.3	REVISION: 1
MSDS SEARCH AND PRINT MANUAL	DATE: 01/01/2007	Page 6 of 9

2.6 Open and Print a MSDS

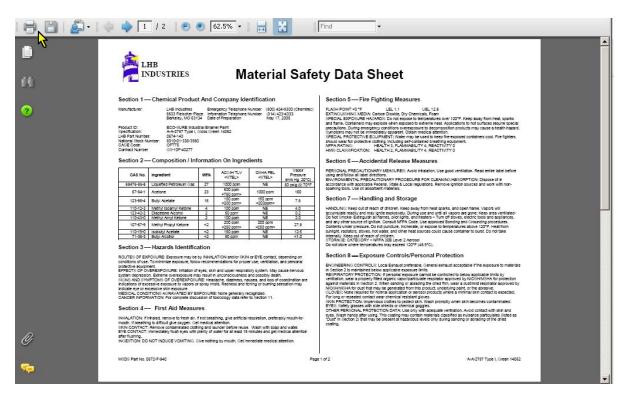


1. Press the View Record icon to open the MSDS.

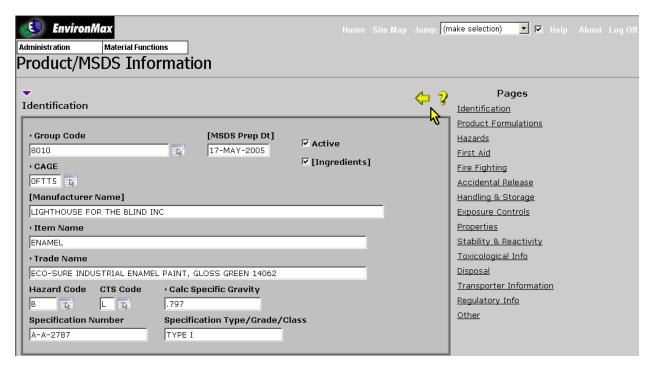
Note: Do not press the Print icon. This will print the HMMS template of the MSDS, not the Manufacturer's MSDS.



 Press the <u>Print Manufacturer MSDS</u> link under the Functions section.



- 3. The MSDS will open in a new window in PDF format.
- 4. Press the Print icon or Save to your desktop.
- 5. Close the PDF window.



6. Press the **Yellow Back Arrow** in HMMS to find another MSDS or close HMMS.

	MARINE CORPS BASE CAMP LEJEUNE	
MSDS SEARCH AND PRINT MANUAL	5090/9/5.2.2.3	REVISION: 1
	DATE: 01/01/2007	Page 8 of 9

3. Points of Contact

MCIEAST HMMS MSDS MANAGER

MCB Camp Lejeune Building 1037

Voice: 910-450-6216 Fax: 910-450-6213 Email: MSDS@usmc.mil

	MARINE CORPS BASE CAMP LEJEUNE	
MSDS SEARCH AND PRINT MANUAL	5090/9/5.2.2.3	REVISION: 1
MSDS SEARCH AND PRINT MANUAL	DATE: 01/01/2007	Page 9 of 9

4. Record of Revision

Record	of	Revision	to	the:	
Record	Οİ	Revision	to	the:	

Hazardous Material Management System: MSDS Search and Print Manual

Mode bee	MDDD Search and Fillic Mandai					
Revision Number	Date	Section	Page	Summary of Change	Signature	